

## 2020 Water & Wastewater/Stormwater Rates

City Council has approved a combined 4.11% increase to the water and wastewater/storm rates. The following rates based on metered water consumption are effective January 1, 2020:

VARIABLE CHARGES		RATE TABLE FOR FIXED DAILY CHARGES *		
		Meter Size	Water Rate	Wastewater/Storm Rate
Water Consumption		15 mm	\$ 0.37	\$ 0.39
Charge per cubic metre	\$ 1.64	16 mm	\$ 0.37	\$ 0.39
Wastewater/Storm Treatment Charge per cubic metre		20 mm	\$ 0.37	\$ 0.39
	\$ 1.75	21 mm	\$ 0.37	\$ 0.39
		25 mm	\$ 0.93	\$ 0.98
Above charges based on metered water usage.		38 mm	\$ 1.85	\$ 1.95
		50 mm	\$ 2.96	\$ 3.12
* Fixed charges are progressive based on the size of the property's service and corresponding meter. Your meter size is shown under the Meter Type column within the		75 mm	\$ 5.92	\$ 6.24
		100 mm	\$ 9.25	\$ 9.75
		150 mm	\$ 18.50	\$ 19.50
		200 mm	\$ 29.60	\$ 31.20
Your Usage <i>For This Period</i> section	located at the	250 mm	\$ 42.55	\$ 44.85
bottom of your bill.		300 mm	\$ 62.90	\$ 66.30

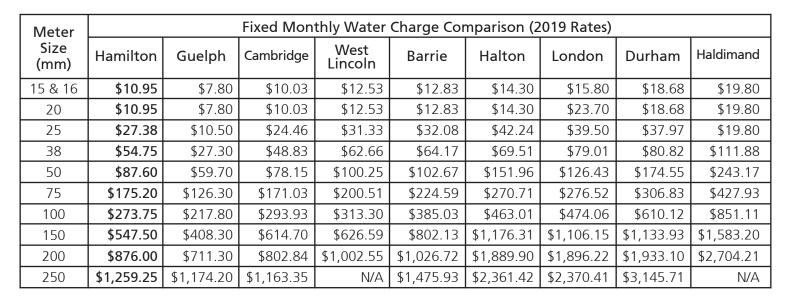
## How do we compare to other municipalities?

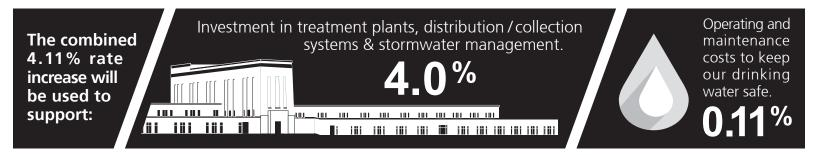
The following chart provides 2019 fixed charges restated on monthly basis for comparison purposes with other Ontario municipalities - note that Hamilton's variable rates are lower than the comparators below.



## HAMILTON'S

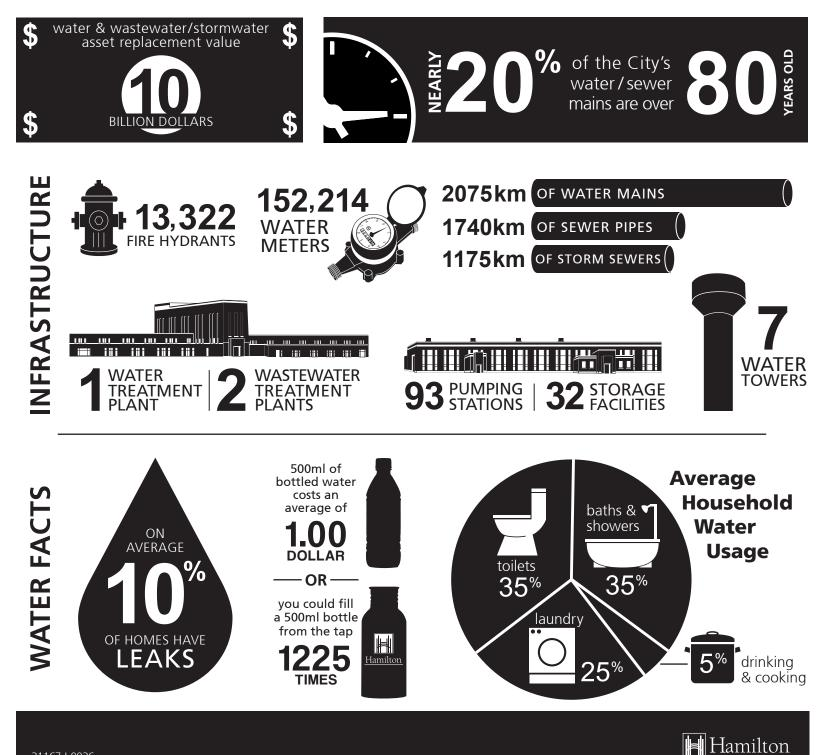
Water and wastewater/stormwater rates are among the lowest in Ontario.





## Why do rates keep increasing?

The cost to distribute, collect and treat municipal water and wastewater throughout the City remains relatively constant, regardless of the volume actually consumed by all residents. The largest portion of your bill is used for capital renewal and expansion of the City's overall water/wastewater/storm infrastructure. Aging City infrastructure becomes more costly to operate, maintain and replace.



31167-I-0036